

LZ-2280A Series

High-speed, 1-needle, Lockstitch, Zigzag Stitching Machine



The machine produces high-quality soft seams.



High-speed, 1-needle, Lockstitch, Zigzag Stitching Machine

LZ-2280A Series

LZ-2280A series

LZ-2280A Series is the latest model of highly-evaluated JUKI's zigzag stitch machines.

The sewing machine produces soft seams with consistency with a low tension applied to the thread.

Problems which are associated with low-tension sewing such as "double-catching" and "irregular stitches", as well as factors which affect seam quality such as "thread path", "thread bending resistance", "feed locus", "needle locus" and "timing" have been thoroughly reviewed, thereby successfully producing soft seams. The machine has adopted JUKI's established genuine hook and thread take-up lever.



1 Presser adjustment screw add scale line

Presser adjustment screw attached the scale line at standard.

3 Bobbin thread winder

The bobbin thread winder is built-in at the top surface of the machine head. The bobbin winder incorporates a thread cutting knife for cutting the thread after the completion of bobbin winding.

5 The compact-size servomotor *

The LZ-2284A-7 has installed with the compact servomotor which has directly connected to the main shaft.

*Applied only to 00, 0B and models with automatic thread trimmer

7 Easy-to-operate adjustment mechanism

For the adjustment of the needle position, needle throwing width and stitch base line, an easy-to-operate lever style has been adopted. In addition, the feed amount and the condensation mechanism for fastening stitches can be easily adjusted since an adjustment dial has been adopted.

Automatic reverse feed function

The automatic reverse feed switch can be re-positioned to best match the operator.

2 Screw for the attachment is provided as standard

The machine is provided as standard with a screw which is necessary for attaching the guide device. This facilitates response to various processes.

4 Micro-lifter

It works to constantly material or other difficult-to-sew ones, thereby helping effectively reduce material slippage as well as damages made by the presser foot on the material.

6 Silent and low-vibration operation

The needle rocking cam has been totally reviewed to enable comfortable sewing even during high-speed sewing.

8 The lift of the presser foot has been increased and the LED has been provided as standard *

The visible area around the needle entry point has been increased and the LED light has been installed, thereby helping reduce the operator's fatigue when sewing small parts. The illuminance of the LED light can be adjusted near the needle entry point.

**LED : Applied only to 00, 0B and models with automatic thread trimmer

10 Attachment-mounting seat

Installation of an attachment-mounting seat improves operability when replacing the attachment and increases the durability of the machine bed surface.

JUKI ECO PRODUCTS

The LZ-2284A-7 is an eco-friendly product which complies with JUKI ECO PRODUCTS standards for protecting the environment.



- The sewing machine complies with the "Juki Group Green Procurement Guidelines" on the use of hazardous substances, which is stricter than other restrictions, such as those of the RoHS Directive.
- This sewing machine reduces power consumption by 8.6% as compared with the conventional models*.

For details of JUKI ECO PRODUCTS, refer to : http://www.juki.co.jp/eco_e/index.html

The RoHS Directive is an EU Directive limiting the use of 6 hazardous substances (lead, hexavalent chromium, mercury, cadmium, PBB and PBDE) in electrical and electronic equipment.
The Juki Green Procurement Guideline is the voluntarily established criteria to eliminate not only the aforementioned six substances, but also other ones which also adversely affect the environment

Standard zigzag stitching machine

Standard / Standard wider zigzag

High-speed, 1-needle, Lockstitch, Zigzag Stitching Machine

LZ-2280A

The standard zigzag stitching machine creates softly finished seams. The needle rocking mechanism is provided with a triangular cam which helps produce beautiful seams with consistency.



Two kinds of gauges can be selected in accordance with the application of the machine: an A-type gauge with a zigzag width of 5 mm, and a B-type gauge with a zigzag width of 8 mm.

Zigzag width: 5_{mm}

High-speed, 1-needle, Lockstitch, Zigzag Stitching Machine

L7-2280A



foresignZigzag width: $f 8_{\sf mm}$


High-speed, 1-needle, Lockstitch, Standard wider zigzag stitching machine

L7-2280AB



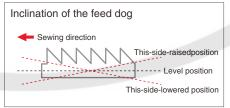
JUKI's unique thread trimming mechanism

JUKI-specific loop spreading-structure knife sliding system enables thread trimming without fail whether needle throws to the right or the left.



Maintenance

 The adjustable range of the feed mechanisms has been widened, thereby upgrading the machine's responsiveness to materials





The feed mechanism has been improved by widening the adjustable range of the height and inclination of the feed dog. The feed locus has been optimized while placing great emphasis on the feed locus at the moment the needle penetrates the material to form a stitch. The weight of the feed mechanism has been reduced by using parts most of which are made of aluminum material. This facilitates sewing of overlapped sections of material that have to be securely held between the presser foot and the feed dog during sewing.

Adjustment for various feed timings

Marker lines engraved on the face plate and the pictorial indication facilitate adjustment of the needle-to-feed timing and the hook timing.



Adjustment of oil quantity in the hook

Oil feeding path of the LZ-2280A Series has been reviewed to enable feeding of consistent quantity of oil.

Stitching Pattern Changeover Function

Equipped with two different functions, the machine is available to handle a wider range of application

LZ-2284A (Standard/3-step Zigzag) and LZ-2287A (3-step Zigzag/Scallop) can perform two stitching patterns by one machine, thereby increasing the machine operation rate.

Standard/3-step Zigzag Stitching Pattern Changeover Function

High-speed, 1-needle, Lockstitch, Zigzag Stitching Machine

LZ-2284A-7

Switch between the standard zigzag stitching pattern and 3-step zigzag stitching pattern with simple one-touch control

The operator can easily switch the needle-throwing pattern between the standard and 3-step zigzag stitching patterns using the lever located in the free space under the arm. When changing the sewing product or design, there's no need to adjust the sewing machine head or machine layout.





LZ-2284A-7/CP-180A

Switch between the 3-step zigzag stitching pattern and scallop stitching pattern with simple one-touch control


The world's fastest

High-speed, 1-needle, Lockstitch, Zigzag Stitching Machine

LZ-2287A

3-step zigzag stitching and scallop stitching can be changed over through fingertip control

The mechanism for changing over the type of stitching between standard zigzag stitching and 3-step zigzag stitching has been well-received in the market. Now, the sewing machine which is able to change over the type of stitching between 3-step zigzag stitching and scallop stitching which are frequently used for sewing girdles has been added to the LZ Series.



Part No.	Description	Feature	
40135177	Automatic reverse feed Kit	This device allows a machine without thread trimmer to perform automatic reverse feed function	
225-26578	Hook with a hard blade point	Prevents the blade point of the hook from wearing out	
229-07406	Presser spring	This is the spring which strongly holds down the material when sewing a heavy weight material	
B3129012A00	Tension spring	Tightly tensed seams can be produced by increasing the tension applied to the needle thread.	
40135178	Auxiiary Thread take-up Kit	Thread breakage and stitch skiping can be prevented by stabilizing the needle thread loops.	

Hook with non-rotational bobbin

The hook with non-rotational bobbin eliminates sewing troubles resulting from bobbin idling. It provides a uniform bobbin thread tension at all times, thereby guaranteeing a consistent stitch formation.



235-23152 Hook 235-22550 Bobbin case (asm.) 235-23004 Bobbin

	Application	Mainly for the standard zigzag stitch: Effectively prevents the material swelling at the sewn part, as well as irregular stitches when sewing lace to slips, camisoles and shorts.	
	Precaution	The quantity of thread to be wound around this bobbin is approximately 60% of that wound around the conventional bobbin. Therefore, this bobbin is not recommended for pattern stitching such as three-point zigzag stitching and scallop stitching, or intape-attaching processes, even if the stitch system is the standard zigzag stitch.	
	Applicable thread	Thread specifically developed for sewing foundation garments and lingerie such as Resil Poelon, Satin, and Berlon (#50, #60)	
Not-applicable thread		Thread which has naps, decorative yarn of multi-fiber thread such as woolly thread, Berlon D420 and D300, and spun thread	

If you want to use a non-rotational bobbin, consult your distributor beforehand.

Oilless bobbin case / Hook (special race surface plastic hook)

The oilless bobbin case and hook effectively prevent oil stains.

* When using the oilless bobbin and hook, a hook driving shaft front setscrew (part number: 110-79506) is necessary.



235-57259 Hook compl. D 400-03609 Bobbin case D3 (compl.) 400-03610 Bobbin case D3 (asm.)

Hook gib

Soft seams can be produced by lowering the bobbin thread tension.



400-16408 Hook gib VS

Parts for sewing with thick thread (recommended needle: DPx5 #21, 134SUK Nm130)





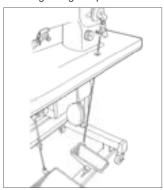




225-56054 D1440-583-H00 400-17095 225-80369 Knife unit Needle thread guide Thread tension disk (asm.) Presser foot (asm.)

Pedal-operated reverse feed stitching device (RF-1)

The device enables the operator to perform reverse feed stitching using the pedal without using the right hand.

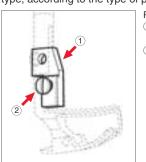


GRF0100000B0 (asm.)

Presser foot connecting components

The aforementioned parts are used when a lockstitching type presser foot is installed on the machine. Select a parts set of either the presser-bar changing type or the presser bar joining type, according to the type of presser foot of your machine.

Screw

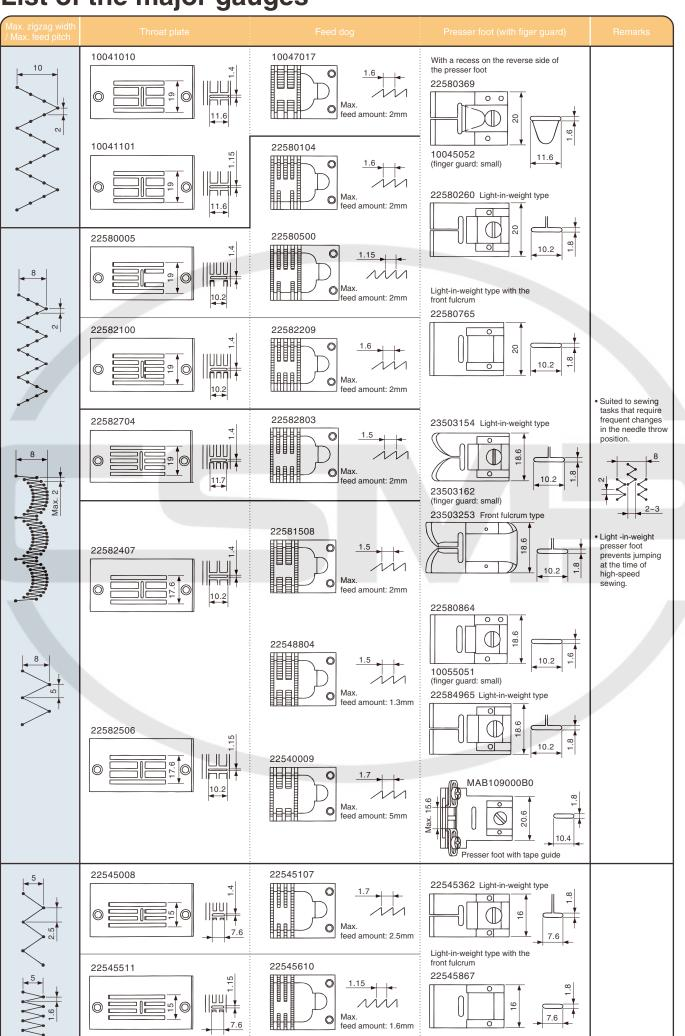


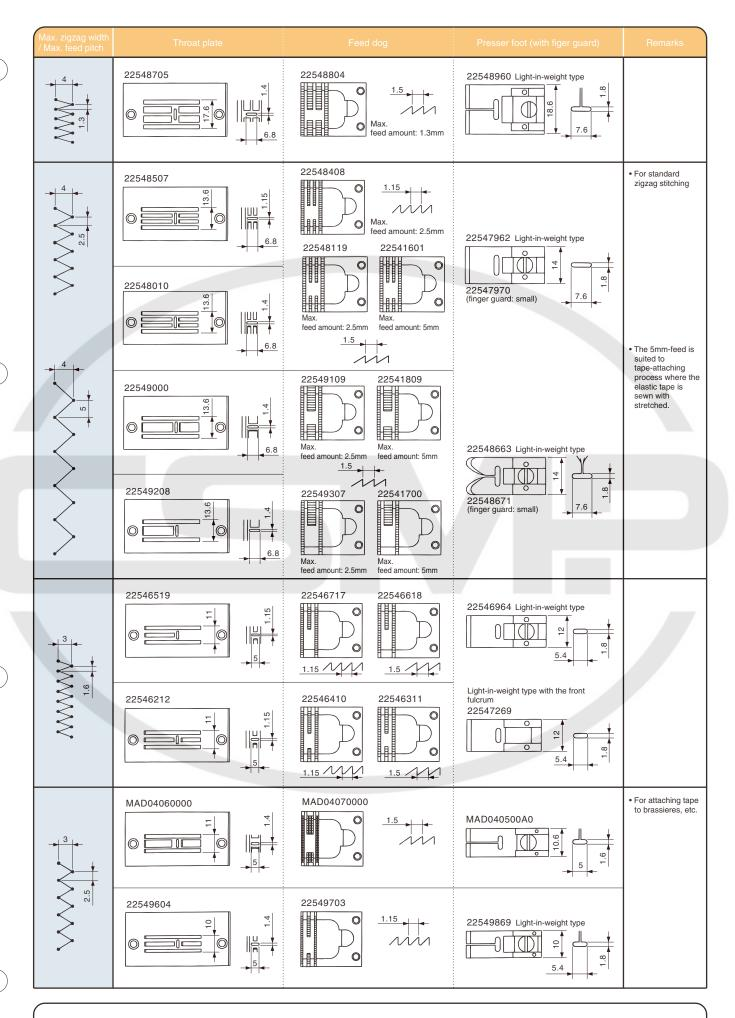
Presser foot connecting components

① B1551-586-000

Presser foot connecting foot ② SS-7090910-TP

List of the major gauges





[•] In addition to the above-listed ones, many different gauges and attachments for zigzag stitching are available. Please contact us for details.

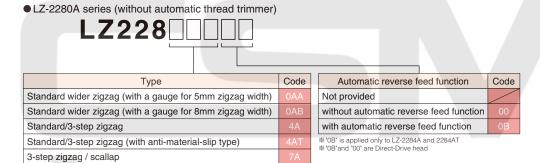
■ SPECIFICATIONS

Model name	Without automatic thread trimmer	LZ-2280A (A)	LZ-2280A (B)	LZ-2284A	LZ-2287A		
Woder name	With automatic thread trimmer	_	_	LZ-2284N-7	_		
Stitch system		Standard zigzag	Standard wider zigzag	Standard / 3-step zigzag	3-step zigzag / scallap		
Stitch pattern		^		₩	→		
Max. sewing speed		5,000 sti/min					
Max. zigzag width		5 mm	8 mm	5 mm (standard) 10 mm (3-step)	10 mm		
Max. feeding amount		2.5 mm	5 mm	2.5 mm	2.5 mm		
Lift of the presser foot		By hand: 5.5 mm, By knee: 10 mm					
Hook		DP hook (with titanium-treated inner hook)					
Thread take-up		Rotary type					
Lubrication		Fully automatic					
Lubricating oil		JUKI New Defrix Oil No.1 (equivalent to ISO VG7)					
Needle (at the time of delivery)		134SUK (Nm70)					
Needle position changing mechanism		Provided as standard					
Reverse feed stitching mechanism		Provided as standard					
Needle throw pattern cam		Triangular cam Grooved cam					

^{*}sti/min stands for Stitches per Minute.

WHEN YOU PLACE ORDERS

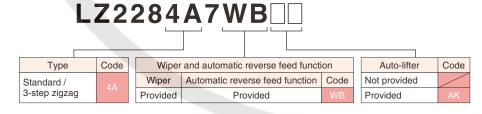
Please note when placing orders, that the model name should be written as follows:



Control box SC-920A

Operation panel CP18A **CP180A**

● LZ-2280A-7 series (with automatic thread trimmer)



To order, please contact your nearest JUKI distributor.







JUKI CORPORATION HEAD OFFICE



2-11-1, TSURUMAKI, TAMA-SHI, TOKYO 206-8551, JAPAN PHONE: (81) 42-357-2254

FAX: (81) 42-357-2274 http://www.juki.com

- * Specifications and appearance are subject to change without prior notice for improvement.
- * Read the instruction manual before putting the machine into service to ensure safety.
- * This catalogue prints with environment-friendly soyink on recycle paper.